STATUS OF NON-MOTORIZED PUBLIC TRANSPORT AND ALIGNING ITS ROLE IN THE TOURISM INDUSTRY OF CATBALOGAN CITY, SAMAR, PHILIPPINES

Elmer A. Irene*

Fe T. Laurilla*

Jhonil C. Bajado*

Abstract

Non-motorized public transport such as Pedicab or tricycle rickshaw earns the advantage of a fast way to earn money but in the context of the marginalized sector, it is a profession they know for a living and majority of these Pedicab drivers never escape the bondage of poverty. The authors surveyed the status of Pedicab operations in Catbalogan City and its role to tourism industry. It employed both quantitative and qualitative methods, capitalizing from results of quantitative analysis and key informant interviews. Results show that there was a decreasing trend in the number of Pedicab units but found no significant differences in the number during the three year period (2011-2013). The data also shows most of Pedicab drivers came from outskirts of the city, mostly elementary graduate but others have finished two to four year college courses, married and in their early adulthood. Majority spent five to eight hours of driving a day and has spent more than five years in pedicab driving, but their economic condition barely improved. Tourism is generally viewed as the key in improving their income but these Pedicab operators are found to be lackluster in their efforts in preparing for tourism.

Keywords: Pedicab operations, socio-economic, local tourism, Catbalogan, Samar

A Monthly Double-Blind Peer Reviewed Refereed Open Access International e-Journal - Included in the International Serial Directories

^{*} Samar State University, College of Education, Catbalogan City



Volume 5, Issue 9

ISSN: 2249-5894

I. Introduction

Tourism is one of the largest industries that could boost development in the countryside. It is a major alternative source of income of the local sector wherein huge influx of visitors are buying local commodities and creating livelihood to the locals.

Samar boasts of its attractive tourist spots that not only attract local but international tourists as well. The challenge is to develop the site and provide facilities such as hotels and airports. The regional director of Department of Tourism in region 8 was adamant when she stressed that developing tourism is not an overnight activity. However, developing a place for tourism is not the issue, one should make the community and the different stakeholders be ready for tourism. There should be an emphasis on a community-based empowerment regarding tourism by concerned Local government units (LGU) to gradually profit from it (http://www.samarnews.com/tourism/wow2004/).

The front liners in the tourism industry are the tourist workers such as the LGU officials, tour guides, salespersons and local tour agencies staff. But there is one under-research tourism workers who do not get much attention but significantly contribute to the industry, that is, the petty pedicab (tricycle rickshaw) drivers (Cora Un In Wong, 2013). These pedicab drivers/operators enthusiastically attend to tourists because of the extra fees from the tourists for their pedicab service. Pedicab industry is now a booming industry that is not only operational in developing countries but in industrialized countries as well. There are now pedicab operators in New York, Macau and other tourist-packed places (Rebling, 2011). These tourist workers play a significant role in the tourism industry because they can be easily accessed, they maneuver the narrow streets and tourists enjoy the nature-friendly, open-air ride and sightseeing of the place

through Pedicab travel. If this industry can be enhanced and the different sectors would corroborate, then Samar Tourism Industry can flourish.

Pedicab driving is a source of employment in Catbalogan city. It is the source of employment of the poor because there are fewer job opportunities present in the area especially for undergraduate employees. However, looking at the trends of number of pedicab drivers, it indicates that this is the fastest means of income and many locals grab this opportunity to earn money. This is one big opportunity for countryside development through this industry if the pedicab operators and drivers can attract tourists by proper behavior and professionalism. The university can help transform our petty pedicab drivers into a tourist workers who can deal with professional manners by recommending for policy measures and come up with educational programs to our pedicab drivers/operators.

On the other side, unlike the pedicab drivers in New York and other US cities (Conway & Khallouki, 2014), there is an inhibition among these unsung tourist workers in the countryside, that is, their behavior and physical get up can negatively impress the tourists. Rogues are just many of pedicab drivers that in most of these instances, these pedicab drivers display uncomfortable stance to the fear of the tourist that a hidden intention is looming on the sides. Further, they do not manifest professional manners that tourists will find it a form of inhospitality and can adversely contribute to tourism. However, it is not a hopeless case because pedicab operators can help enhance the tourism industry in Samar if only they are properly guided and policies are in effect (Guillen, 2000). But involving these pedicab drivers and operators in research is challenged with contrast and non-cooperation because many of them being wary of unnecessary exposures and of outsiders' nosiness. Because of this, there is a rarity of literature available about pedicab drivers in Catbalogan City. Hence a research undertaking is

IJPSS

Volume 5, Issue 9

ISSN: 2249-5894

conceptualized regarding the significant role of the Pedicab operation to boost the tourism industry in Catbalogan. Besides it is a major occupation of most of the underemployed in this part of the country.

Catbalogan City is a first class municipality before it was converted recently into a city. This Western Samar capital is strategically located for commercial, trading, educational, political and financial activities. It has a population of 94,317 (2010 Census) and a total land area of 274.22 square kilometers. Despite the financial opportunities in the city, the face of poverty is still prevalent in the area. Poverty incidence is high and has not changed much from 37.4 in 2009 to 36.0 in 2012 (NSCB 2013). The island of Samar has the ten poorest municipalities of the Philippines and the region is one with a high incidence of poverty. Region VIII's worst poverty incidence of families rose from 35.3 percent in 2003 to 40.7 percent in 2006 (NEDA 2010).

The research project posits that if tourism industry can be enhanced, new jobs will be created and local industries will profit as well. The job of the poor can be transformed into a tool boosting the tourism industry. Moreover, the study can be one of the means to fill the existing research gap on pedicab operations in the Philippines. Factors identified in the study can be used as baseline in reviewing local policies or assessing the need for providing one at the national level and empowering silent tourist workers in the countryside.

In general, this project aimed to assess the pedicab operations and their role in the tourism industry in Catbalogan City. Specifically, it sought to determine the profile of the Pedicab driver and operators in the City, their needs, problems and ailments encountered as well as their recreations, benefits received and aspirations in life. Moreover, it sought to assess their

IJPSS

Volume 5, Issue 9

ISSN: 2249-5894

violations and complaints against their Pedicab operation and how tourism can boost the income of these Pedicab drivers.

III. Materials and Methods

The researchers used quantitative and qualitative research methodologies to assess the status of the pedicab operations in Catbalogan City. Specifically, it employed an exploratory research design in which respondents were pedicab drivers/operators of Catbalogan City who were asked using an interview schedule. Key informants were interviewed also and triangulated with the responses of the city government officials such as in the City planning, Office of the mayor and other officials who have programs for the pedicab drivers.

Simple frequency count and percentage analysis were used to analyze the data. Further, documentary analysis and focus group discussions were also employed to validate the data gathered through interview schedules.

Research locale is the city of Catbalogan, home to about 94,000 residents spread out in its 57 barangays of which 22 is located in the city proper while others are rural, upland and island barangays. Since the concentration of pedicab operations is in the city proper, only pedicab drivers and operators operating in the city proper were involved in the study.

IV. Results and Discussion

There were about 220 pedicab drivers who were involved in the study and were randomly selected through convenient sampling because not all Pedicab drivers were registered in the city hall. Fifty operators who owned the Pedicab units were involved and were determined through the actual names revealed by the drivers. The study was conducted during the period from June 2014 – October 2014.

IJPSS

Volume 5, Issue 9

ISSN: 2249-5894

Documents available from the city hall revealed that there were about 1689 registered pedicab drivers and 357 operators in 2011, but this number decreased to 793 and 270 for drivers and operators respectively in 2013. The following graph shows the trend of registered Pedicab drivers and operators in Catbalogan city from 2011 to 2013.

Registration of Pedicab drivers and operators from 2011-2013

Fig. 1 Trend of Registration of Pedicab drivers and operators from 2011-2013

It can be gleaned from this graph that there is a regressing trend of the number of Pedicab drivers with about 30% decrease of their number every year from 2011 to 2013 while the number of operators pegged an almost constant figure. Since there is a growing competition between the motorized cab drivers, the pedicab drivers find it necessary to shift from pedal to a motor which is more convenient and less hard work. Some operators also acquire motorized cabs and maintain their franchise.

Fig. 2 Trends of number of pedicab units owned by pedicab operators from 2011-2013

In terms of the number of pedicab units owned by a pedicab operators, it can be seen in figure 2 that there is not much variation in terms of the number in the three-year period. There are operators who maintain their franchise and lost one or two pedicab units only. During FGD, these operators revealed that they sold their old units and did not buy new ones. Instead, some operators have shifted to motorized cabs. Evidently, there are 11 operators who lost all their units from as low as three to 30 in 2011 to none or almost zero in 2013. Asking where their units went, some informants told that there were instances when relatives took over the management

IJPSS

Volume 5, Issue 9

ISSN: 2249-5894

and change the registration to the new operators. Remarkably, three operators increase their number of units to almost 200 percent of their old number of pedicab units.

Table 1 List of possession of pedicab units in three-year period

It is shown that even though there was a decline in the number of units by year 2013, there were also operators that acquire a greater number of units after a year or so. Using Oneway ANOVA, $F_{0.207}$ < Fcrit_{3.057}, accepts that there are no significant differences in the number of Pedicab units from 2011, 2012 and 2013,.

Profile of Pedicab Drivers of Catbalogan City

Table 2 Profile of Pedicab driver - respondents

Findings of the study disclosed that most of the pedicab drivers in Catbalogan live in the rural areas of Catbalogan while others were from the city proper and nearby towns of Catbalogan. Their ages range from 18-65 years old, predominantly male, married and have three to four dependents. Most of them are elementary levels only but surprisingly, about 23% are college level and 21% have finished college degrees. In the interview with them, these Pedicab drivers finished two to four-year degree courses but they could not find a permanent job. Some of them quit and they have to resort to pedicab driving to finance their family daily expenses. Majority spent five to eight hours of driving a day, usually starting off at 6 AM, taking breaks during breakfast at 9 AM, lunch time and nap until 2 PM, and resume pedicab driving until 6 – 7 PM in the evening. In terms of years of pedicab driving, most of them have spent more than five years in pedicab driving, followed by one to two years, while most of them have just started in one to

IJPSS

Volume 5, Issue 9

ISSN: 2249-5894

two years ago. The mean of their daily net income is about Php150.00 which is mostly derived from pedicab work.

It can be averred from the data that only few are young drivers and majority are in their early adulthood which is at their early marriage stage. This observation runs congruent with the literature that those married males tend to resort to pedicab driving as their fastest means to earn income to feed their families. They cannot wait for a good job or they have just taken the Pedicab driving as the only easy way available to earn the money needed to survive a day. This kind of job ensures only food on their table for a day and they have to work again for tomorrow.

The phrase "desperate times calls for desperate measures" is evident among respondents who acquired college degrees and yet into pedicab driving. Because there are no available jobs around, most of them toil pedicab work rather than be an inept member of the society.

Quotes from Jason (not his real name), 21, with a wife and two kids:

"I have no choice. I have to work in order to feed my family. Pedicab driving is the easiest job available".

Quotes from Emar (not his real name), 24, single, college graduate and living with a family of five. His parents do not have permanent jobs:

"I did not get a permanent job. Pedicab driving is more convenient for me because you have no Boss who will tell you what to do. I say when I want to work or not".

Problems, Needs and Ailments of Pedicab drivers

Majority of them had acquired ailments due to their strenuous kind of work. Although others opined that those ailments could be hereditary, yet they are one in agreement that if they could find other stable job, they are going to leave Pedicab driving. Generally, they claimed that

IJPSS

Volume 5, Issue 9

ISSN: 2249-5894

they are in good health; otherwise, they encounter slight ailments such as coughs and colds.

Others stated that they just drink one bottle of alcoholic beverages to relieve muscle cramps and minor illnesses such as fever and colds.

Table 3. Ailments, Problems and Training needs of Pedicab drivers

Most of the job-related problems they encountered were the increasing competitors in the job, the small fares, and the commotion among them as a result of competition of getting a customer. They have indicated awareness of traffic rules because most of them have attended a seminar as it is required for registration, still, however, they opined it would be beneficial if all pedicab drivers would follow traffic rules and regulations because not all are following it. They would usually mock their fellow drivers when they are caught by traffic enforcers. They clamor to be given government aids such as Philhealth and free insurance. Training needs are on traffic laws, pedicab driving and tourism related so that they can boost their daily income.

Most of the job-related problems they encountered were the increasing competitors in the job, the smaller fare, and the commotion among them as a result of competition of getting a customer. They have indicated awareness of traffic rules because most of them have attended a seminar as it is required for registration, still, however, they opined it would be beneficial if all pedicab drivers would follow traffic rules and regulations because not all are following it. They would usually mock their fellow drivers when they are caught by traffic enforcers. They clamor to be given government aids such as Philhealth and free insurance. Training needs are on traffic laws, pedicab driving and tourism related so that they can boost their daily income.

IJPSS

Volume 5, Issue 9

ISSN: 2249-5894

Recreation, Benefits and Aspirations of Pedicab drivers

Table 4. Recreation, Benefits and Aspirations of Pedicab drivers

They spend their free time watching television and most of them aspire to own a house, have their own pedicab and be able to send their children to college. On the other hand, pedicab operators do not have a fixed salary and regular drivers for their units. Thus, pedicab drivers do not receive bonuses and other incentives required by law from their operator-employers. There are operators who give gifts in a form of cash or grocery items during Christmas but a majority do not give any benefits at all. Those who have social security benefits acquire it through a self-employed status. Although majority do not enjoy cash incentive from their employers, but they are entitled for a 7th day bonus which is part of their boundary agreement. 7th day bonus means you may not remit a one day boundary after you have rendered six straight days which is similar to a free coupon on the 7th day.

Complaints and Violations committed by Pedicab drivers

Commuters perceived the important role of pedicabs. Cheaper fares, readily available and airy, quiet and environment-friendly ride are some of the reasons they patronize pedicab than a motor cab. But still there are complaints filed in the office of the City Traffic Management Board as seen in the figure below.

Fig. 3 Complaints to pedicab drivers

Violations committed by the pedicab drivers range from no registration to entry to oneway zone, no lamp at night and no posted registration stickers in their units, overloading etc. The majority of the pedicab drivers in Catbalogan have committed an offense such as riding a tricycle

IJPSS

Volume 5, Issue 9

ISSN: 2249-5894

without a registration or expired registration pegged as the highest followed by not having a lamp at night. Others are just petty violations such as not posting a registration sticker in their unit or entering a one-way zone.

Fig 4. Violations committed by pedicab drivers

Tourism to Increase the Income of Pedicab drivers

Table 4. Perceived roles of tourism to boost Pedicab income

If pedicab operation is aligned to tourism, then more tourists will come in and more profits for these drivers. Most of them view tourism as a means to increase their income and 50% of the pedicab driver-respondents believe that maintaining cheap fares for tourists is one of the factors that would boost the tourism industry. They requested for financial aids to restructure their pedicabs so that it will be attractive and tourist-friendly. Further, a majority are willing to undergo training and seminars so they can function as tourist aides and would be able to communicate with foreigners.

Unlike in the operation of Pedicab in other big cities in the world, Pedicab units are regulated. Say for instance in New York, new registration is allowed if the number falls below 840 and no operators are allowed to register more than 30 units (http://www.nyc.gov/html/dca/html/licenses/130.shtml). In this way, there is a distribution of resources and can avoid disorganization and congestion of Pedicab operations (Gu & Ryan, 2008).

V. Conclusion and Recommendations

Pedicab driving is the easiest source of income in Catbalogan City. Even college graduate have resorted to Pedicab driving just to ensure that they can meet their families basic needs. In order to boost the income of these drivers, developing Catbalogan tourism is seen as a means that tourists will flock to Catbalogan but there are factors that need to be addressed first to make way for tourism. One is restructuring pedicabs that will attract tourists and conduct training and seminars for pedicab drivers that they can serve as functional tourist guides to them.

While scholarly studies suggest that pedicab operations have been existing in some parts of the countries as early as 1970's (Dampil et. al., as cited by Estrella & Magno, 2009), studies about the subject matter is sporadic, evident in its limited literature even in mere profiling of pedicab driving operation.

Additionally, apart from emphasis on environmentally conscious planning and the needs of the urban poor (Guillen, 2000), a study is yet to be ventured putting emphasis on its relationship to the tourism industry, as transportation services and facilities are integral part of tourism (Dahles, 2002; McIntosh, Goeldner, and Ritchie, 1995).

Because pedicab operation is not covered by any national policy in the country (Guillen, 2000), comprehensive local ordinances, if not absent, are inattentive to the regulating and revenue earning mechanisms, base fare, insurance coverage, age requirement in order to drive a pedicab unit and the provision of facilities like terminals, as in the case of Catbalogan.

Hence, institutional studies (Estrella & Magno, 2009) suggested design for extension program that will address the needs of pedicab drivers in terms of values formation, educational and capability programs, health condition awareness, better work relations with co-worker, and value their work in order to become more contributing members of the society.

Unions are found to play significant roles in creating and sharing innovation among pedicab drivers. Study on innovation on this sector suggests that pedicab drivers can improve their capacity, such as by sharing information about tourism issues and urban transport's rules, discussing strategies to improve their appearance, among others, through unions (Damayanti, nd). Just like union organizations among taxi drivers and motorized cabs organizations in other cities, strong unions can provide protection for pedicab drivers and operators and enhance their capabilities.

Pedicab drivers are important sector of the working force in the community but it has to be regulated and controlled. Thus, there is a review the policy in terms of the provision of the number of registration of Pedicab units. GOs and NGOs can assist this industry through providing technical and resource assistance to them to transform them to become tourism workers.

References

- 1. Conway, A., & Khallouki, D. (2014). Pedicabs for Urban Transportation in US Cities. Transportation Research Record: Journal of the Transportation Research Board, 2416(1), 19-26.
- 2. Cora Un In Wong, Cultural Tourism as Salvation for Petty Capitalists: the Pedicab Drivers of the Las Vegas of the East International Critical Tourism Studies Conference V June 25th 28th 2013 Sarajevo, Bosnia & Herzegovina Tourism Critical Practice: Activating Dreams into Action
- 3. Dahles, H. (2002). 10 Tourism, small enterprises and community development. *Tourism and sustainable community development*, 154.



Volume 5, Issue 9



- 4. Damayanti, M. (n.d). Innovation of and Informal Actor Network. BEST EN Think Tank X Networking for Sustainable Tourism.
- 5. Estrella, P, and Magno, E. (2011). Status of Pedicab Drivers in Dinalupihan: Basis for Extension Program. BPSU Research Journal. Bataan Polytechnic State University, V3:2, 29-50.
- 6. Gu, H., & Ryan, C. (2008). Place attachment, identity and community impacts of tourism—the case of a Beijing hutong. *Tourism Management*, 29(4), 637-647.
- 7. Guillen, M.(2000), A Study of Non-Motorized Public Transportation in Urban and Urbanizing Areas: The Case of Pedicab Operations in the City of Manila and in the Municipality of Los Baños, Laguna M.A. Urban and Regional Planning (Transportation Planning), School of Urban and Regional Planning, University of the Philippines Diliman.
- 8. McIntosh, R., Goeldner, C. and Ritchie, B. (1995). *Tourism: Principles, Practices, and Philosophies*. 7th Edition ed. New York: John Wiley & Sons. Inc.
- 9. Parikesit, D. (1999) Investigating the characteristics of non-public transport services: a case study of Yogyakarta, Indonesia. IATSS Research Vol. 23. No. 2.
- 10. Phillips, B. (2011). Sustainable transport-the pedicab experience. SATC 2011.
- 11. Rebling, B. W. (2011). Rise of the Pedicab: Municipal Regulation of an Emerging Industry, The. *Ariz. L. Rev.*, *53*, 255.

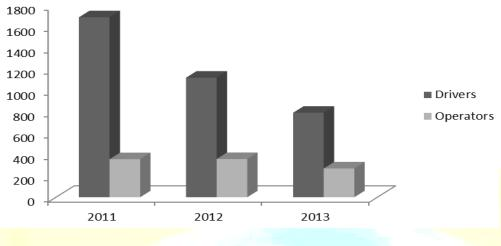


Fig 1 Trend of Registration of Pedicab drivers and operators from 2011-2013

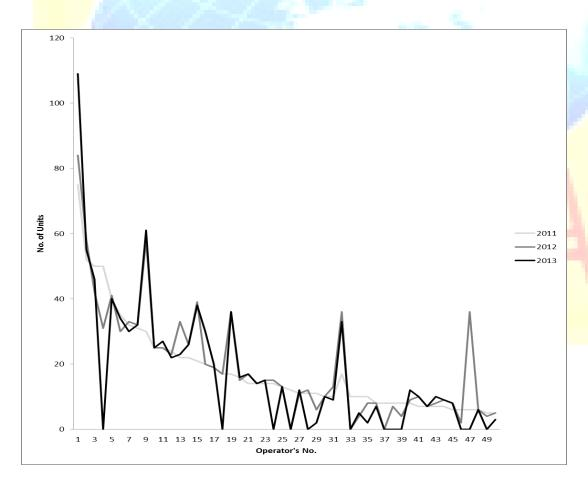


Fig 2 Trends of number of pedicab units owned by operators from 2011-2013



Operators	2011	2012	2013	Average
А	75	84	104	87.67
В	52	58	55	55
С	50	42	46	46
D	50	31	NR	40.5
E	40	41	40	40.33

Table 1 List of possession of pedicab units in three-year period





F	35	30	34	33
G	32	33	30	31.67
Н	31	32	32	31.67
I	30	58	NR	44
J	25	25	25	25

Legend:

Letters A-J are letter symbols for the ten Pedicab operators NR – Not Registered

Table 2 Profile of Pedicab driver – respondents

Demographics	Frequency	%
Address		
Rural	136	67.00
City proper	62	30.54
Outside Catbalogan	5	2.46
Age Below 15 years old	0	0.00
16-20 years old	3	1.24
21-30 years old	84	34.71
31-40 years old	79	32.64
41-50 years old	49	20.25
More than 50 years old	27	11.16

Marital Status



ISSN: 2249-5894

Single	30	13.82
Married	176	81.11
Widow/widower	9	4.15
Separated	2	0.92
Educational Attainment		
No schooling	1	0.45
Elementary Level	31	13.90
Elementary Graduate	47	21.08
High school level	26	11.66
High school graduate	19	8.52
College level	51	22.87
College graduate	48	21.52
Number of dependents		
No dependent	7	5.83
1 – 2 dependents	35	29.17
3 – 4 dependents	50	41.67
3 – 4 dependents 5 – 6 dependents	50 18	
		41.67
5 – 6 dependents	18	41.67 15.00
5 – 6 dependents 7 – 9 dependents	18 10	41.67 15.00 8.33
5 – 6 dependents 7 – 9 dependents 10 or more dependents	18 10	41.67 15.00 8.33
5 – 6 dependents 7 – 9 dependents 10 or more dependents Hours Spent in Pedicab driving per day	18 10 0	41.67 15.00 8.33 0.00

A Monthly Double-Blind Peer Reviewed Refereed Open Access International e-Journal - Included in the International Serial Directories Indexed & Listed at: Ulrich's Periodicals Directory ©, U.S.A., Open J-Gage, India as well as in Cabell's Directories of Publishing Opportunities, U.S.A.

International Journal of Physical and Social Sciences



ISSN: 2249-5894

9-10 hours More than 10 hours	13	21.82 5.91
Daily Income		
Less than 100	8	3.85
101 - 200	86	41.35
201 – 300	76	36.54
301 – 400	31	14.90
401 – 500	2	0.96
More than 500	5	2.40
Years of pedicab driving		
Less than one year	60	27.52
1 – 2 years	78	35.78
3-4 years	40	18.35
5 – 10 years	15	6.88
More than 10 years	25	11.47
Y of NYN	K	E



ISSN: 2249-5894

Table 3 Ailments, Problems and Training needs of Pedicab drivers

Ailments, Problems and Training Needs	Frequency	%
Ailments		
Coughs and Colds	100	46.08
EENT	67	30.88
Arthritis and Rheumatism	106	48.85
Kidney	9	4.15
High blood pressure	6	2.76
Diabetes	0	0.00
Others	40	18.43
Problems encountered	Balan .	
Work-related	77	35.48
Family problems	54	24.88
Schooling and living condition	59	18.43
Training Needs	- 11	Λ
None	27	12.44
Traffic Laws	138	63.59
Pedicab Driving related	88	40.55
Tourism related	130	59.91

Fig 3 Complaints to pedicab drivers

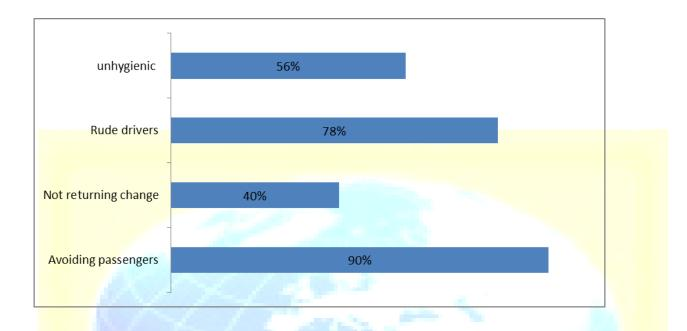
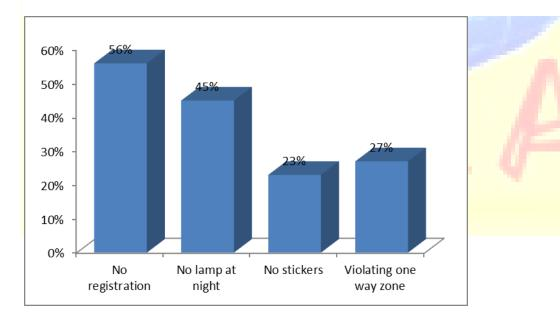


Fig 4 Violations committed by pedicab drivers





ISSN: 2249-5894

Table 4 Perceived roles of tourism to boost Pedicab income

Pedicab and Tourism	Frequency	%
Pedicab drivers will boost tourism		
Yes	171	81.82
No	17	8.13
Not sure	21	10.05
Perceived Factors that boost tourism		
in Catbalogan		
Plenty of tourist spots	105	48.39
Cheap fares and prices	110	50.69
Hospitable people	102	47.00
Cheap hotels	77	35.48
Availability of airport	72	33.18
Means to help Pedicab for Tourists		
Restructure Pedicab for tourists	82	37.79
Training/seminar on Tourism for drivers	97	44.70
Training seminar on communicating	74	34.10
with foreigners		
Other help	98	45.16